

# Exhibitor Lead Tracker Dashboard

Stand Coordinator User Guide



### Stand Coordinator Confirmation Email

You have been registered for Fine Food 2024 as a Stand Coordinator. Here is your Fine Food 2024 Exhibitor Dashboard details. We recommend keeping this email somewhere safe!

As the registered Stand Coordinator for your organisation, you have access to the Exhibitor Dashboard where you can register stand staff, purchase tickets to additional networking functions and manage your leads.

Here is your personal link: Exhibitor Dashboard.

To begin, log into your company's <u>Exhibitor Dashboard</u> and navigate to the "Manage my Team" tab, then click "add" and begin registering your stand staff. They will then be sent their own eticket directly once you have registered them.

To view a simple guide on how to use the Exhibitor Lead Tracker Dashboard you can click here.

Please note that you have already been registered as the stand coordinator and will automatically have access to the lead tracker. Your name won't be listed under the 'Manage my Team' tab. Please do not register yourself.

**FINE FOOD 2024 APP LOGIN** 

The official Fine Food 2024 app is now available. Download the app by searching "Fine Food Australia" in your app store or clicking here: <u>Fine Food 2024 Event App - Android (Install)</u> or <u>Fine Food 2024 Event App - iOS (Install)</u>.

You can then login using your email and mobile app PIN shown below (also printed on your badge).

Email: test@divcom.net.au
Mobile App PIN: N9YTQB
SET UP QUALIFYING QUESTIONS

As the stand coordinator, you can set up qualifying questions that will apply to all scanned leads by accessing your exhibitor dashboard on a **desktop**.

Click on this unique auto login link to access the exhibitor lead tracker dashboard.


You can find your unique pin here for the Fine Food app. This will allow you to scan leads via the app.



#### **Exhibitor Lead Tracker Dashboard**

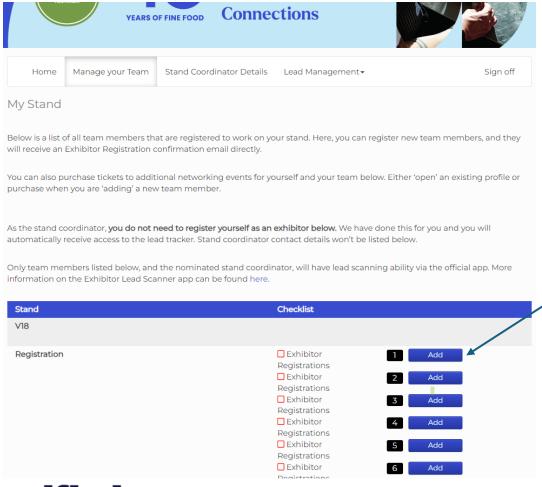
Welcome to the Exhibitor Lead Tracker Dashboard homepage.

Now that you are here, you can click 'Manage your / Team' to register staff working on your stand.





### Manage your Team – Staff Registration



Under Manage your team, you can register staff working on your stand.

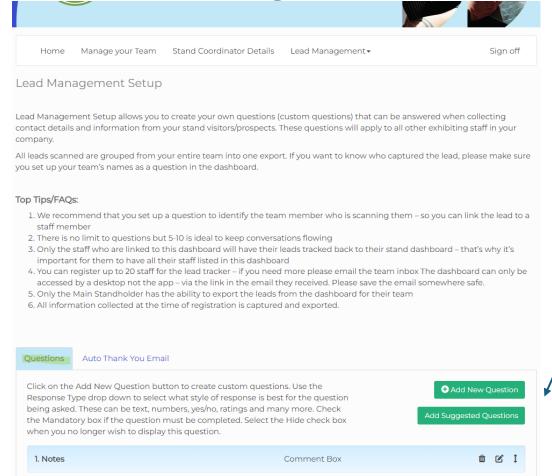
You do NOT need to register yourself as you are the stand coordinator and we have registered you.

All you need to do is select 'ADD' in the list and complete the registration form for each exhibitor working on your stand.

Anyone you register will then receive a confirmation email that they have been registered as well as a Fine Food app pin to scan leads. They can use this confirmation email to collect their exhibitor badge onsite from the Registration Desk.



### Lead Management

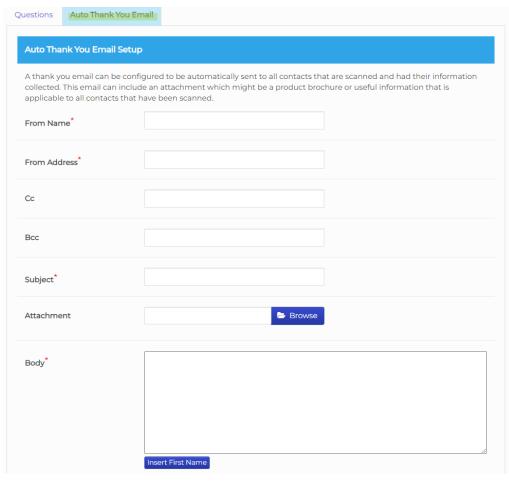




Click on the Lead Management Tab and then scroll down to Add Suggested Questions.

- 'Add Suggested question' gives a list of pre – generated questions.
- You can select any question that is relevant to your company and select add
- You can click 'Add New Question' if you wish to customise your own questions and answers. Custom questions will be displayed on the dashboard.
- User Tip: Ask 2 or 3 quality questions and add a comments box for notes about your lead.
- → Please note, once you scan a lead onsite (QR code on visitor badge) via the app, the questions you have set up on this dashboard will come up and you can input the visitors' answers and click submit.

## Auto thank you email



#### **Auto Thank you Email**

You can find this next to 'Questions'.

All scanned and confirmed leads will be sent an Auto Thank you email.

- > Add a from name
- Add a from email
- Add a subject line
- Add the email copy
- Select Save



#### Export your leads



- Click on the Lead Management tool
- Select 'Current Leads'
- An excel will be generated by clicking on the Export button at the bottom of the page.
- Please note, only the stand coordinator can export leads and this must be done via a desktop computer.

